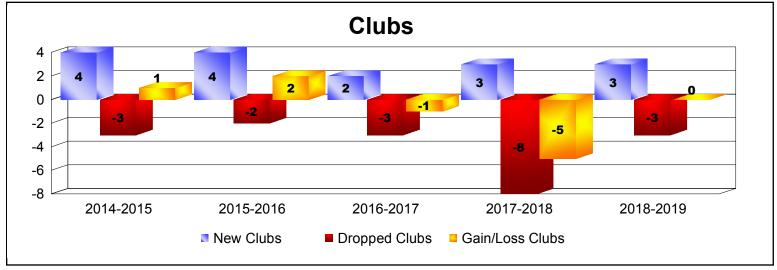
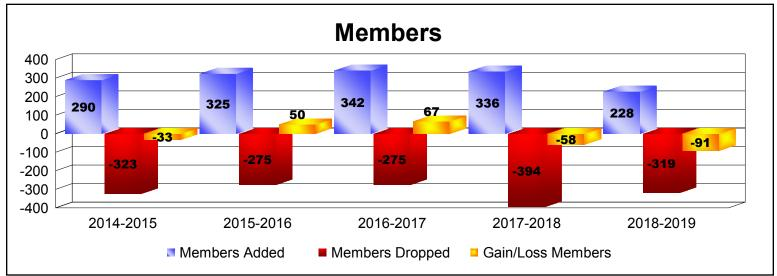
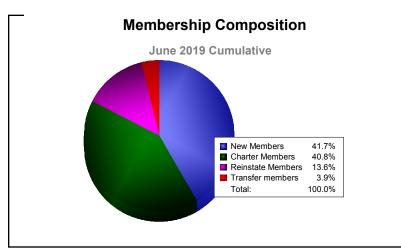
District B 2

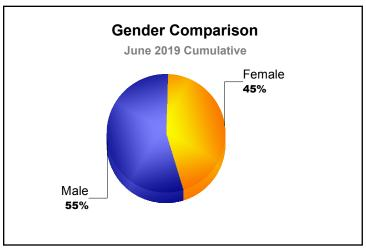
As of June 2019 Cumulative

| Year | New Clubs | Dropped Clubs | Gain/ Loss Clubs | New Members | Charter Members | Reinstate Members | Transfer Members | Total Member Added | Total Members Dropped | Gain/ Loss Members |
|-----------|--------------|------------------|------------------------|----------------|--------------------|----------------------|---------------------|--------------------------|-----------------------------|--------------------------|
| 2014-2015 | 4 | -3 | 1 | 188 | 92 | 4 | 6 | 290 | -323 | -33 |
| 2015-2016 | 4 | -2 | 2 | 208 | 107 | 7 | 3 | 325 | -275 | 50 |
| 2016-2017 | 2 | -3 | -1 | 266 | 62 | 10 | 4 | 342 | -275 | 67 |
| 2017-2018 | 3 | -8 | -5 | 205 | 86 | 25 | 20 | 336 | -394 | -58 |
| 2018-2019 | 3 | -3 | 0 | 95 | 93 | 31 | 9 | 228 | -319 | -91 |
| Average | 3 | -4 | -1 | 192 | 88 | 15 | 8 | 304 | -317 | -13 |









MBR0065 Page 1 of 1 10/3/2019 3:11:41PM